XENOLITHS FROM THE ARNIE, MISERY AND PIGEON KIMBERLITES, EKATI MINE, NWT, CANADA.

Patricia M. Doyle¹, John J. Gurney^{1,2} and Anton le Roex¹ ¹ University of Cape Town, South Africa; ² Mineral Services (Pty) Ltd, South Africa

INTRODUCTION

Eighty-five peridotitic and pyroxenitic xenoliths from the **PETROGRAPHY** Arnie, Pigeon and Misery kimberlites in the Lac de Gras region, Northwest Territories, Canada have been studied. Rock types were determined using mineral associations The three kimberlites are situated within a 40 km radius of within the xenolith in conjunction with mineral compositions one another on the Ekati property (figure 1), and all are (CaO and Cr₂O₃ in garnet; Gurney, 1984). diamond-bearing.

kimberlites made for an interesting major and trace element garnet-lherzolites, whereas the pyroxenitic suite consisted of study (Doyle, 2002). Xenolith geotherms were computed using both major- and trace element geothermobarometry.

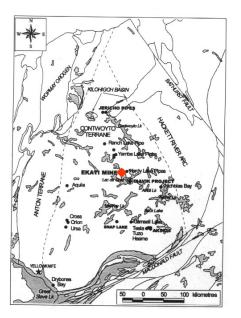


Figure 1 The three kimberlites are situated within a 40 km radius of one another on the Ekati property, NWT, Canada. (Base map: Carlson et al., 1999)

ANALYTICAL TECHNIQUES

Major and trace element analysis followed a petrographic study of the xenoliths. Major element compositions of individual minerals were determined using a wavelength dispersive electron microprobe, and trace element abundances were determined using laser ablation ICP-MS. Pressures and temperatures of equilibration were then determined using garnet-olivine, garnet-orthopyroxene and trace element geothermobarometers (T_{Ni}, P_{Cr}).

RESULTS AND CONCLUSIONS

Xenoliths containing garnet were preferentially selected for geothermobarometric and mineral compositional studies. The high proportion of garnet-harzburgites entrained in these The peridotite suite consisted of both garnet-harzburgites and garnet-clinopyroxenites and garnet-websterites. Harzburgites were regarded as those xenoliths that contained no clinopyroxene (Dawson, 1981).

> Peridotite xenoliths were dominant at all three kimberlite localities. Spinel exsolution from ortho- and clinopyroxene in both peridotitic and pyroxenitic xenoliths from the Misery and Arnie kimberlites is indicative of partial re-equilibration of these xenoliths from a region of high pressure and temperature to lower pressure and temperature (Harte and Gurney, 1975). Such dynamic processes and small scale heterogeneity suggest a complex history for the lithosphere beneath the Slave province.

MAJOR AND TRACE ELEMENT MINERAL CHEMISTRY

Pyroxenitic minerals are more Fe-rich and Cr₂O₃-poor than the peridotitic minerals (Doyle, 2002). The harzburgitic xenoliths were divided into two sub-groups based on CaO and Cr₂O₃ content in garnet (Gurney, 1984), namely a high-Ca group and a low-Ca group. Major and trace element compositions of selected peridotitic and pyroxenitic xenoliths are detailed in tables 1 and 2, and depicted in figures 2, 3 and 4. The major element composition of the high-Ca harzburgitic garnets are similar to the lherzolitic garnets (figure 3), whereas the trace element characteristics of the high-Ca harzburgitic garnets are more alike the low-Ca harzburgites (figure 4).

The lherzolitic and pyroxenitic garnets have chondritenormalised LREE-depleted patterns (figure 5), whereas the harzburgitic garnets have sinusoidal and MREE-enriched patterns in addition to the LREE-depleted pattern. Many authors have speculated about the origin of the MREEenriched garnet pattern (Hoal et al., 1994; Shimizu and Sobelev, 1995; Griffin et al., 1999(a)), but not the sinusoidal Doyle (2002) tentatively speculates that the pattern. sinusoidal pattern of the pyrope may be retained from the exsolution of pyrope and orthopyroxene from a pre-existing garnets (both low-Ca and high-Ca) were more enriched in majorite component. normalized garnet pattern would however be produced if figures 4 and 5), whereas the lherzolitic garnets were more pyrope and clinopyroxene were the exsolution products.

The trace elements Nb, Y, Zr and Ti discriminated well than the pyroxenitic garnets (figure 6). between the different xenoliths: In general the harzburgitic

The LREE-depleted chondrite Nb than the lherzolitic and pyroxenitic garnets (table 2, enriched in Y and Ti than the harzburgitic and pyroxenitic garnets. The lherzolitic garnets have higher Zr abundances

Suite:	Low-Ca	Low-Ca	Low-Ca	Low-Ca	High-CA	High-Ca	Lhz	Lhz	Clino	Web
SampleNo.	ARN007	ARN008	ARN025	ARN026	ARN003	ARN006	MIS409	PGN337	ARN028	MIS438
SiO ₂	41.36	42.18	41.59	42.28	40.93	41.20	41.68	42.28	40.59	38.91
TiO ₂	< 0.04*	< 0.04	< 0.04	0.04	< 0.04	< 0.04	< 0.04	0.62	0.11	0.08
Al ₂ O ₃	18.20	20.11	18.97	20.96	17.94	19.70	21.24	20.77	19.67	22.26
Cr ₂ O ₃	7.12	4.91	7.26	4.70	8.02	5.50	3.64	3.39	4.17	0.44
FeO	6.99	7.78	7.07	7.36	7.06	8.22	8.16	8.50	12.66	22.03
MnO	0.42	0.43	0.42	0.40	0.48	0.58	0.41	0.35	0.48	0.51
MgO	22.63	22.47	20.95	20.49	19.19	18.92	19.36	19.47	16.38	10.25
CaO	2.96	1.35	3.49	3.96	6.60	5.92	5.17	4.92	6.09	5.66
Na ₂ O	0.04	0.03	0.04	0.02	0.04	0.04	0.02	ND	0.02	0.02
Total	99.73	99.27	99.79	100.21	100.27	100.09	99.68	100.48	100.18	100.14
Mg#	85.23	83.74	84.09	83.22	82.90	80.41	80.89	80.33	69.76	45.35
# Anal	7	9	11	5	4	5	5	4	8	3

Table 1: Major element compositions of garnet of selected xenoliths.

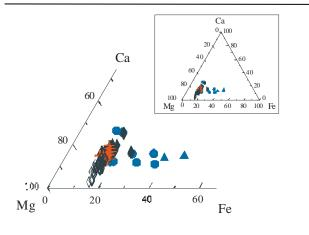
Key: <0.04 = <Lower Limit of Detection. Low-Ca = Low-Ca harzburgite, High-Ca = High-Ca harzburgite, Lhz = Lherzolite, Clino = Clinopyroxenite, Web = Websterite

Suite	Low-Ca	Low-Ca	Low-Ca	High-Ca	High-Ca	Lhz	Lhz	Pyrox
Sample No	ARN007	ARN025	PGN314	ARN003	ARN004	MIS409	PGN337	ARN028
Ti	56	<25.62*	371	125	38	567	2850	537
Sr	1.2	1.8	0.57	1.8	1.8	0.22	0.54	< 0.37
Y	0.65	< 0.71	2.1	35	1.2	8.6	12	9.6
Zr	32	53	29	107	3.3	4.7	27	1.9
Nb	0.33	0.50	< 0.22	1.3	0.090	0.34	0.44	0.77
La	0.13	0.92	0.44	0.25	0.67	0.05	< 0.43	< 0.43
Ce	1.3	2.3	0.44	2.0	5.4	0.15	0.16	0.27
Nd	5.2	9.4	1.4	7.7	6.2	0.27	0.75	0.54
Sm	3.4	5.1	0.50	5.5	0.92	0.36	0.54	< 0.26
Eu	0.94	1.3	0.58	2.4	0.25	0.24	< 0.54	< 0.54
Gd	2.2	3.6	0.85	10.2	0.49	1.2	1.3	< 0.41
Dy	0.39	0.68	0.79	8.8	0.16	1.8	2.1	1.7
Er	< 0.054	0.66	0.57	3.2	0.15	1.2	1.4	1.3
Yb	0.16	0.30	0.56	2.2	0.26	1.3	1.6	1.3
Garnet REE pattern		Sinusoidal	LREE-	MREE-	Sinusoidal	LREE-	LREE-	LREE -
1	enriched	mit of Dotoot	depleted	enriched		depleted	depleted	depleted

Table 2:	Trace element	abundances	in garnet	of selected	xenoliths.	NWT

Key: <25.26 = <Lower Limit of Detection. Suite definitions as for Table 1 (see above).

8th International Kimberlite Conference Long Abstract



12 10 00 Peridotite Suite Low-Ca Harzburgite Cr₂O₃ (wt%) High-Ca Harzburgite 8 $\stackrel{\diamond}{\diamond}$ Lherzolite Pvroxenite Suite Clinopyroxenite 00 Websterite 10 12 CaO (wt%)

Figure 2 Fe-Mg-Ca of garnet from mantle xenoliths from three kimberlite localities, NWT (symbols as for figure 3).

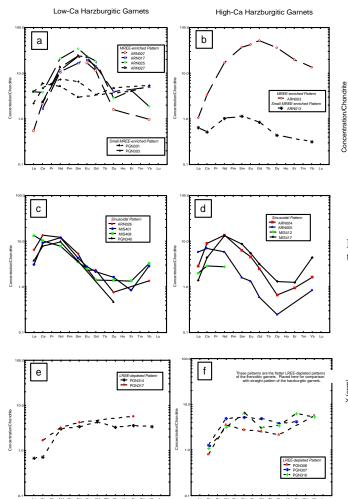


Figure 4 Chondrite normalized REE-patterns of the low-ca and high-Ca harzburgitic garnets. The low-Ca and high-Ca harzburgitic garnets have similar REE characteristics.

Figure 3 CaO vs Cr_2O_3 in garnet from mantle xenoliths from the Arnie, Pigeon and Misery kimberlites, NWT.

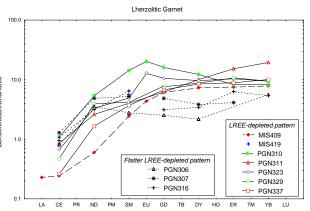


Figure 5 Chondrite normalized LREE-depleted REE patterns of the lherzolitic garnets.

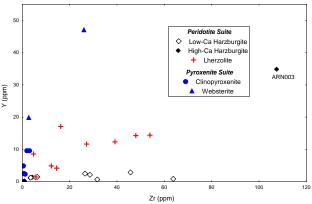


Figure 6 Y vs Zr in garnet. The lherzolitic garnets are more enriched in Y than the harzburgitic garnets, and more enriched in Zr than the pyroxenitic garnets.

8th International Kimberlite Conference Long Abstract

Major and Trace Element Geothermobarometry

peridotitic xenoliths define a 40 mW.m⁻² geotherm (Pollack and Chapman, 1977). Major element geothermobarometry field (Kennedy and Kennedy, 1976). indicates that although there are geochemical similarities between the low-Ca garnets in harzburgites and peridotitic Pioneering studies of the Slave craton have recognised ARN008, ARN026) have shallow pressures and distinct layers (figure 8). temperatures of equilibration. In contrast, the low-Ca and

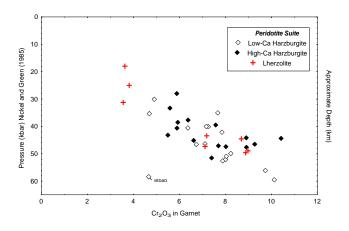


Figure 7 Pressure (Nickel and Green, 1985) vs Cr₂O₃ in garnet. There is a direct relationship between Cr₂O₃ content in garnet and pressure, as described in the text.

high-Ca harzburgitic xenoliths with >8 wt% Cr₂O₃ (e.g. ARN002, PGN312) have pressures and temperatures of Major and trace element geothermobarometry reveal that the equilibration within the diamond stability field. Xenoliths with 6-8 wt% Cr₂O₃ straddle the graphite-diamond stability

garnets included in diamond, not all low-Ca harzburgites layering within the underlying lithospheric mantle (Griffin et have pressures and temperatures of equilibration in the al., 1999 (b); Pearson et al., 1999; Kopylova and Russell, diamond stability field (table 3, figure 7). Low-Ca 2000). This study suggests that the harzburgites and harzburgitic xenoliths with <6 wt% Cr₂O₃ in garnet (e.g. lherzolites are inter-mixed rather than separated into two

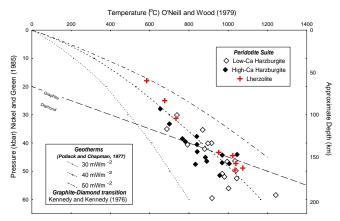


Figure 8 Pressure vs temperature. The lherzolites and harzburgites from the Pigeon, Arnie and Misery kimberlite localities appear to be interlayered, lying along

Kimberlite Locality	Sample No.	O'Neill & Wood gt-ol (°C)	Nickel & Green gt-opx (Kbar)	Cr ₂ O ₃ content in Garnet	Rock Suite
Misery	MIS426	735	31.2	3.56	Lherzolite
Arnie	ARN026	871	35.3	4.70	Low-Ca Harzburgite
Arnie	ARN008	738	30.1	4.91	Low-Ca Harzburgite
Misery	MIS430	768	38.5	5.93	High-Ca Harzburgite
Arnie	ARN007	1035	46.4	7.12	Low-Ca Harzburgite
Pigeon	PGN339	1039	47.3	7.12	Lherzolite
Arnie	ARN003	1006	47.4	8.02	High-Ca Harzburgite
Arnie	ARN002	969	50.9	8.04	Low-Ca Harzburgite
Pigeon	PGN314	1039	49.9	8.24	Low-Ca Harzburgite
Pigeon	PGN316	1024	44.5	8.69	Lherzolite
Pigeon	PGN312	1045	44.1	8.91	High-Ca Harzburgite
Misery	MIS408	917	59.5	10.13	Low-Ca Harzburgite

Table 3: Temperature, Pressure and Cr₂O₃ content in garnet of selected xenoliths, NWT

8th International Kimberlite Conference Long Abstract

REFERENCES

- Carlson J.A., Kirkley M.B., Thomas E.M. and Hillier W.D. 1999 Recent Canadian Kimberlite Discoveries. In: Proceedings of the seventh international kimberlite conference, Cape Town. Eds.: Gurney J.J., Gurney J.L., Pascoe M.D. and Richardson S.H. p 81-89
- Dawson J.B. 1981 The nature of the upper mantle. Hallimond Lecture to the mineralogical society of Great Britain and Ireland, 1980. Mineralogical Magazine, 44, p 1-18
- Doyle P.M. 2002 A petrographic and geochemical study of selected peridotitic and pyroxenitic xenoliths from three kimberlite localities in the Lac de Gras region, Northwest Territories, Canada. MSc Thesis, University of Cape Town, South Africa
- Griffin W.L., Doyle B.J., Ryan C.G., Pearson N.J., O'Reilly S.Y., Natapov L., Kivi K., Kretschmar U. and Ward J. Shimizu N. and Sobolev N.V. 1995 Young peridotitic 1999(b) Lithospheric Structure and mantle terranes: Slave craton, Canada. In: Proceedings of the seventh international kimberlite conference, Cape Town. <u>Eds</u>. Gurney J.J., Gurney J.L., Pascoe M.D. and Richardson S.H. p 644-658
- Griffin W.L., Shee S.R., Ryan C.G., Win T.T. and Wyatt B.A. 1999(a) Harzburgite to lherzolite and back again: metasomatic processes in ultramafic xenoliths from the Wesselton kimberlite, Kimberley, South Africa. Contributions to Mineralogy and Petrology, 134, p 232-250
- Gurney J.J. 1984 A correlation between garnets and diamonds in kimberlites. In: Kimberlites occurrence and origin; a basis for conceptual models in exploration. Eds: Glover J.E. and Harris P.G. Univ. West Australia, Geology Dept. and Extension Service. Perth, West Australia, p 143-166
- Harte B. and Gurney J.J. 1975 Evolution of clinopyroxene and garnet in an eclogite nodule from the Roberts Victor kimberlite pipe, South Africa. Phys. Chem. Earth, 9. p 367-387
- Hoal K.E.O., Hoal B.G., Erlank A.J. and Shimizu N. 1994 Metasomatism of the mantle lithosphere recorded by rare earth elements in garnets. Earth and Planetary Science Letters, 126, p 303-313
- Kennedy C.S. and Kennedy G.C. 1976 The equilibrium boundary between graphite and diamond. J Geophysical Research, 73, p 2467-2470
- Kopylova M.G. and Russell J.K. 2000 Chemical stratification of cratonic lithosphere: constraints from the Northern Slave craton, Canada. Earth and Planetary Science Letters, 181, p 71-87
- Nickel and Green 1985 Empirical geothermobarometry for garnet peridotites and implications for the nature of the lithosphere, kimberlites and diamonds. Earth and Planetary Science Letters, 73, p 158-170
- O'Neill H. St.C. 1980 An experimental Study of the Fe-Mg partitioning between garnet and olivine and its

calibration as a geothermometer: corrections. Contributions to Mineralogy and Petrology. 72 p 337

- O'Neill H. St.C. and Wood B.J. (1979) An experimental study of the Fe-Mg partitioning between garnet and olivine and its calibration as a geothermometer. Contributions to Mineralogy and Petrology. 70 p 59-70 With corrections (O'Neill, 1980)
- Pearson N.J., Griffin W.L., Doyle B.J., O'Reilly S.Y., Van Achterbergh E. and Kivi K. 1999 Xenoliths from the kimberlite pipes from the Lac de Gras Area, Slave Craton, Canada. In: Proceedings of the seventh international kimberlite conference, Cape Town. Eds.: Gurney J.J., Gurney J.L., Pascoe M.D. and Richardson S.H. p 644-658
- Pollack H.K. and Chapman D.S. 1977 The flow of heat from the earth's interior. Scientific American, 237 (2), p 60-68, 73-76
- diamonds from the Mir kimberlite pipe. Nature, 375, p 394-397

Contact: Trish Doyle, P.O. Box 31316, Tokai, 7966. E-mail: geo-odyssey@ananzi.co.za

8th International Kimberlite Conference Long Abstract