

Stephen E. Haggerty

Department of Geology, University of Massachusetts, Amherst, MA
01003

Ultradeep xenoliths are defined on the basis of majoritic garnet (Mj-Gt) inclusions in diamond, and on Mj-Gt in kimberlite xenoliths (Haggerty and Sautter, 1990). The former have retained pyroxene (nominally $R_4Si_4O_{12}$) in garnet solid solution, whereas the latter have exsolved Px along {111} Gt planes. Modal and chemical reconstitution of Gt + Px yields majoritic solid solutions with ^{IV}Si and ^{VI}Si , which, based on natural and pure experimental systems requires stabilization at $P > 100$ kb (300 km). The deepest xenoliths identified are from the TZ at 450 km, but equilibrated at holding stations, possibly in the asthenosphere, but certainly in the lithosphere at ~40 kb and 1200°C (Sautter et al., 1991).

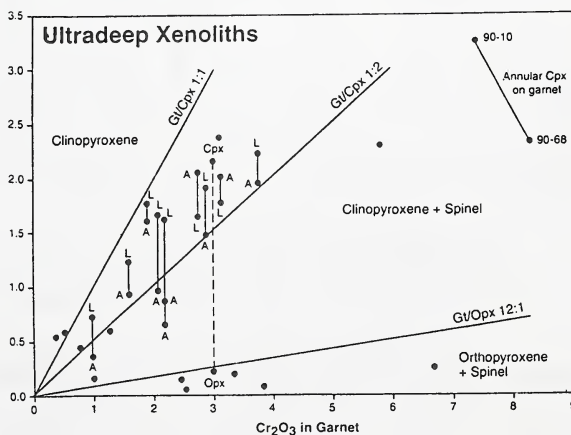
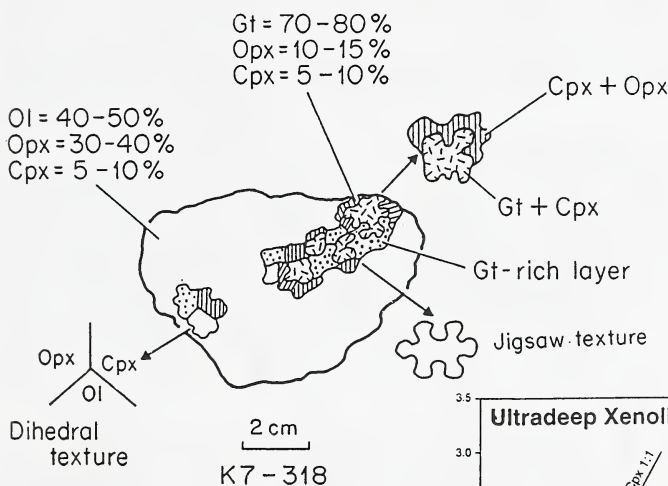
A detailed petrographic and EMPA study, undertaken on 41 xenoliths shows an emerging pattern from the approximately 400 samples that have been processed to date from the Jagersfontein diamond diatreme in the Kaapvaal Craton. Discrete macrocrystic garnet (1-2 cm) with associated clinopyroxene, and {111} lamellar Cpx is the dominant ultradeep xenolith comprising ~10% of the ultramafic Gt suite (typically purple with 1-2 wt% Cr_2O_3). Gt-rich layers (~2 cm in width) in four phase lherzolites and mega-Gt (>5 cm in diameter) in harzburgite typify the larger (10-20 cm), but rare ultradeep xenoliths. In all cases, pyroxene (clino or ortho or both) is crystallographically controlled, but Px may also be prismatic, lenticular or annular to Gt implying multiple stages of exsolution and grain boundary diffusion. Jigsaw-type textures distinguish the majoritic assemblage from 120° dihedral annealing in lherzolitic and harzburgite substrate minerals (Fig. 1). Garnet ranges from Py_{68-74} and $CaO-Cr_2O_3$ relations are lherzolitic; $Cpx = Jd_{3-19}Wo_{37-46}$ with 0.4-2.4 wt% Cr_2O_3 ; $Opx = 92-95$ mole % En; and Ol averages 92.5 mole % Fo with max. wt% 0.1 CaO, 0.4 NiO, 0.1 Cr_2O_3 . The Cr_2O_3 (0.25-2.5 wt%) content in Cpx is related to Cr_2O_3 (0.4-2.4 wt%) in Gt, and lamellar Cpx is typically more enriched in Cr_2O_3 (by ~ 0.5 to 1.5 wt%) than grain boundary associated Cpx (Fig. 2). Five xenoliths in a new class contain oriented spinel ($Cr/Cr+Al = 0.74$; $Mg/Mg+Fe = 0.58$) in addition to Cpx in Gt. These Gts have >3 wt% Cr_2O_3 (cf 0.5-1.5 for Sp-free types) and provide a link to other non-alkalimafic and enigmatic Gt ($Py_{74} + Sp$ (Cr# 74; Mg# 57), and Sp (Cr# 69; Mg# 76) + lamellar $Py_{72} + Jd_{14}$ assemblages. A possible reaction is $Mg_3(AlSi)_2(SiO_4)_3(Mj) = CaMgSi_2O_6(Cpx) + MgAl_2O_4(Sp) + residual SiO_2$ in Mj. Three ultradeep high pressure xenoliths have {111} rutile in Gt implying substitution by $Na_2CaTi_2Si_3O_{12}$. One xenolith contains optically anomalous, strained olivine inclusions in Gt possibly from the inversion of wadsleyite (βMg_2SiO_4) or ringwoodite (δMg_2SiO_4). Collaborative studies on oxygen isotopes (with P. Deines), trace elements by ion probe (N. Shimazu), Sr, Nd, Sm (MacDougall), and HRTEM (S. Karato) have been initiated. Early results are in accord with the petrographic and EMPA study that the ultradeep TZ xenoliths are mineralogically and geochemically diverse and that the TZ is, therefore, heterogeneous.

D" plumes are the most viable media for transporting the ultradeep xenoliths. The model is supported by the diamond inclusion

assemblage of $\text{CaSiO}_3 + (\text{MgFe})\text{O} + \text{SiO}_2$, which is most reasonably interpreted as a sampling of the lower mantle (Harte and Harris, 1994). Plume activity is correlated with kimberlite eruptions, and hot spot tracks, continental fragmentation and flood basalts, and atypical superchron events of the Earth's magnetic field (Haggerty, 1994). The overall theme is an adjunct to the superplume model but goes beyond that model by proposing that many, previously unaccounted for features in diamonds (e.g. ages, $\delta^{13}\text{C}$ anomalies, sulfides, metallic Fe, SiC), K-metasomatism, and the global synchronicity of kimberlite clan eruptions at 80-120, 250-320, and 440 Ma, as well as at ~ 1.1 Ga, are best explained by D" disruption and plume sampling along a conduit from the CMB to the crust (Fig. 3). There may, however, be other possibilities but alternate models will necessarily have to be constrained in space and time.

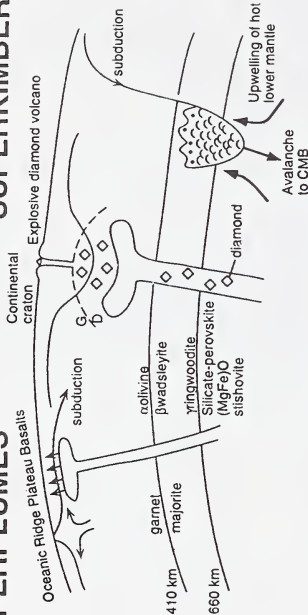
References

- Haggerty, S.E. (1994) A geodynamic diamond window to the Earth's core. *Earth and Planetary Science Letters*, 122, 57-69.
- Haggerty, S.E., and Sautter, V. (1990) Ultradeep (>300 km) ultramafic, upper mantle xenoliths. *Science* 248, 993-996.
- Harte, B., and Harris, J.W. (1994) Lower mantle mineral associations preserved in diamonds. *Mineralogical Magazine*. 58A, 384-385.
- Sautter, V., Haggerty, S.E., and Field, S. (1991) Ultradeep (>300 km) ultramafic xenoliths: petrological evidence from the transition zone. *Science*, 252, 827-830.

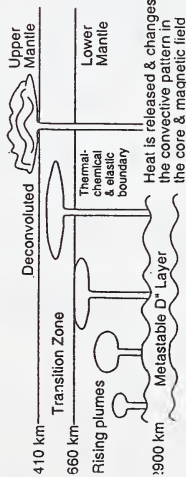


SUPERPLUMES

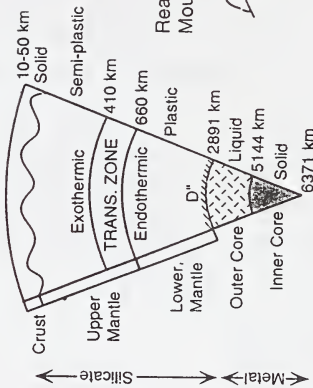
SUPERKIMBERLITES



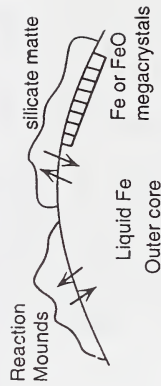
PLUMES



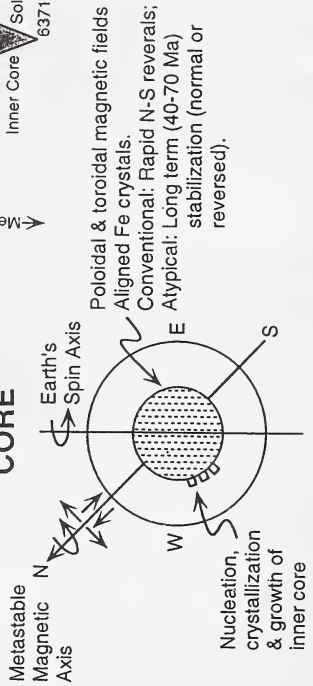
EARTH PROFILE



D" LAYER



CORE



MAGNETIC FIELD

Rotating, electrically conducting, solid-liquid metallic Fe core: Self-exciting dynamo.